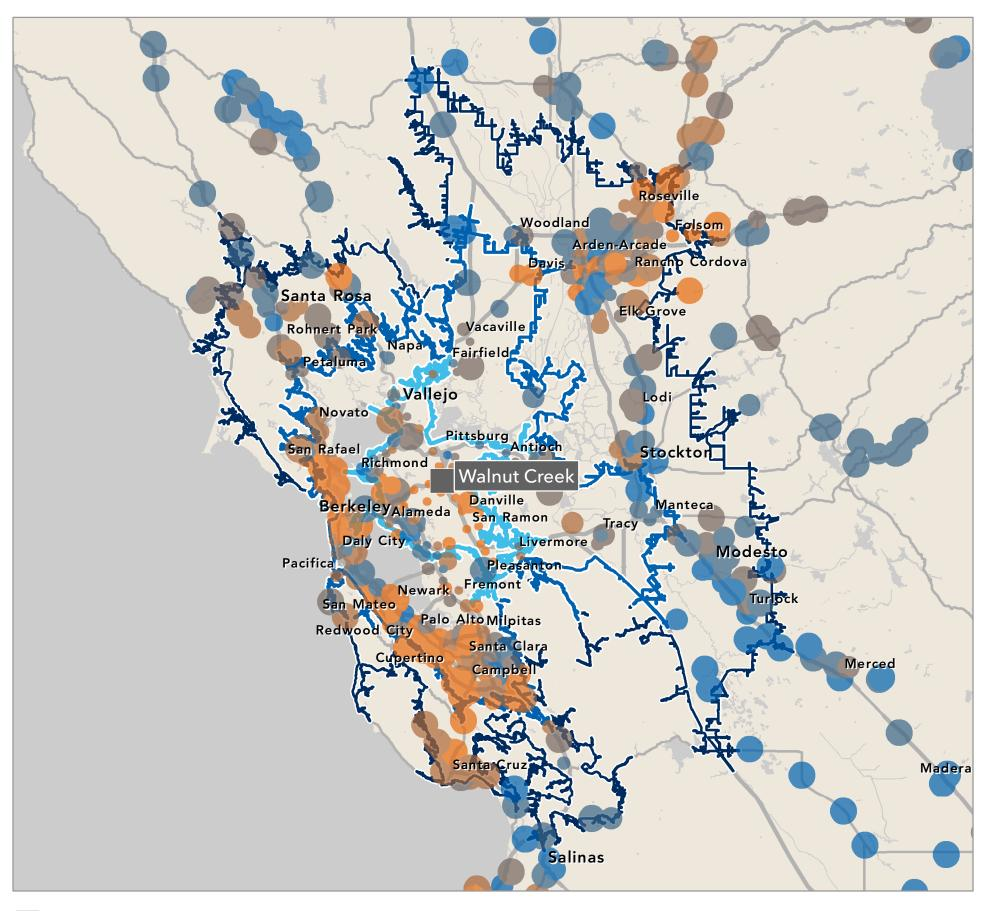


COMMUTERS & OCCUPATION BASEBY DRIVE TIME

COMMUTERS COMMUTING TO WALNUT CREEK | VIA ALL MODES OF TRANSIT



Commute Destination

Blue vs. White Collar Occupations by Home Zip Code

Total% of% White% BlueEmployeesCommutersCollarCollar

Total Commuters by Home Zip Code

30 Minutes or

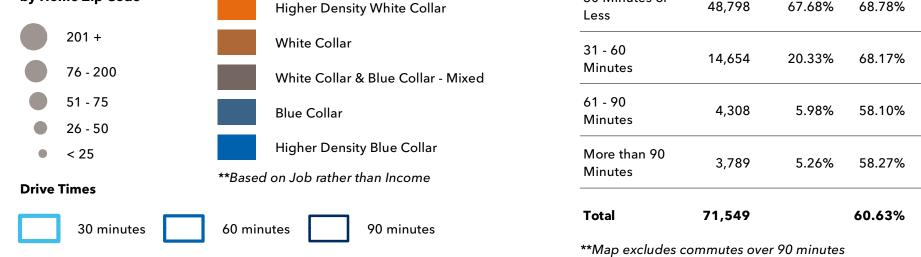
78% 31.22%

31.83%


41.90%

41.73%

39.37%



The information provided herein was obtained from sources believed reliable; however, TRI Commercial makes no guarantees, warranties or representations as to the completeness or accuracy thereof. The presentation of this property is submitted subject to errors, omissions, change of price or conditions, prior sale or lease, or withdrawal without notice. CA Brokers License #00532032. Copyright © 2019 TRI Commercial.



ESRI (2017) SOURCE: US CENSUS (2015)